Triade Maxi

WOOD AND GLASS SHELVING SYSTEMS

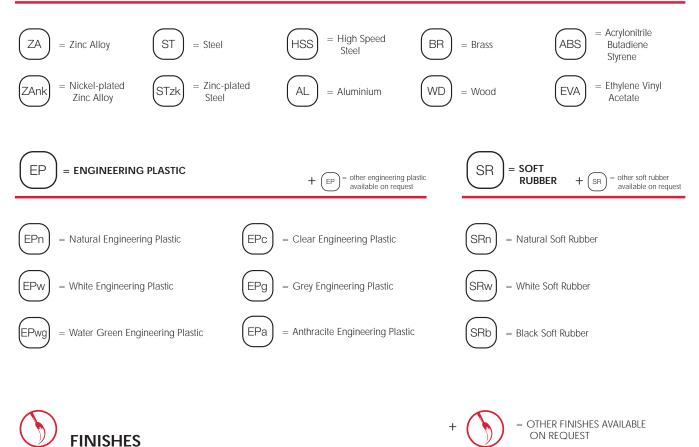


SYMBOLS



NOTE: Printing errors and omissions may exist despite our best efforts to ensure accurancy. We reserve the right to alter specifications without notice.

MATERIALS



PART NO.	FINISHES	PART NO.	FINISHES	PART NO.	FINISHES
00	Insignificant finish	IF	Middle Grey	RO	Red
AA	Natural	IJ	Light Grey	UT	T-Met 9007
AB	White	IL	Grey 20	UZ	T-Met
AE	White 9010	IN	Grey met. 26	WA	Bronzed
EA	Black	JB	Bright Aluminium	WI	Burnished
EC	Matt Black	JC	Aluminium - Chrome	XD	Satin-finished Steel
EE	Anthracite	DL	Matt Aluminium	YA	Nickel-plated
EW	Grey 9007	JE	Satin-finished Aluminium	YB	Bright Nickel-plated
FU	Gunmetal	JF	Aluminium - Brass	YC	Matt Nickel-plated
FV	Gunmetal V52	JG	Aluminium 5	YD	Satin-finished Nickel-plated
GR	Raw	JL	Aluminium PE 11	YQ	Black Nickel
НА	Brass-Plated	JM	Aluminium RAL 9006	Z9	Black Zinc
нн	Tropicalized	КА	Chrome	ZA	Zinc alloy
HL	Raw Brass	КВ	Bright Chrome	ZN	Zinc-plated
нх	Graphite	кс	Matt Chrome	ZQ	Bright Gold
IA	Grey	LD	Brown 8019	ZY	Titanum
IB	Metallic Grey	NN	Metallic Beige	ZZ	Clear



TRIADE MAXI

TRIADE MAXI is the concealed mounting bracket for shelves minimum 40mm thick. It has been conceived to simplify the shelf installation. It is provided with three indipendent adjustments: 1) VERTICAL: before installing the shelf, the mounting brackets can be adjusted in height and (vertically) aligned through the slots.

2) HORIZONTAL: while placing the shelf in position, the supporting pins can be slided horizontally. 3) INCLINATION: when the shelf is partially inserted, the shelf angle can be adjusted front to back by turning the supporting pins with a 12 mm open-ended wrench.

The capacity loading is 20 Kg each (shelf weight included) for a shelf max 400 mm deep. The minimum shelf depth required is 200 mm.

ADDITIONAL BENEFITS DUE TO SECURITY LOCKING FEATURE

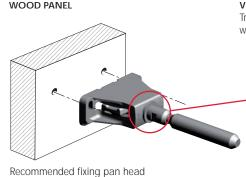
- Simple additional drilling.
- Small diameter hole in the shelf (only Ø3,5 mm).
- Multiple assembly and disassembly of the shelf.
- Suitable for all thicknesses.
- Tested on plywood, mdf and chipboard.

INSTALLATION AND ADJUSTMENTS

screw type - head Ø 5 mm max.

2.5

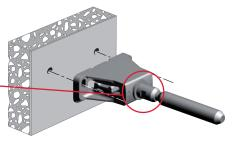
2,5



VERY IMPORTANT Triade Maxi has to be installed with the arrow facing upwards.

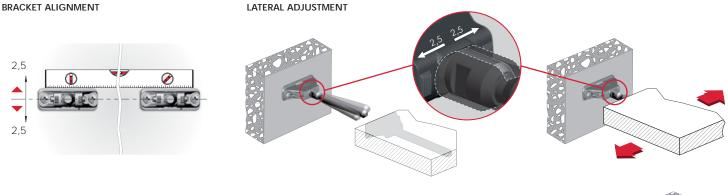


SOLID AND PLASTERBOARD PANEL



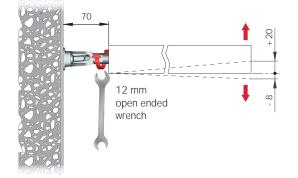
It is the responsibility of the customer:

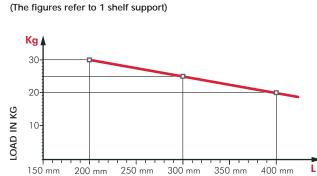
- to ensure the wall is of a suitable quality to hold the shelf fixing in place. - to use the proper hardware fittings according to the construction of the wall. For more specific information, please refer to the WARNINGS section at the end of the catalogue.



COMBINATION SHELF LOAD AND SHELF DEPTH

INCLINATION ADJUSTMENT





DEPTH IN MM







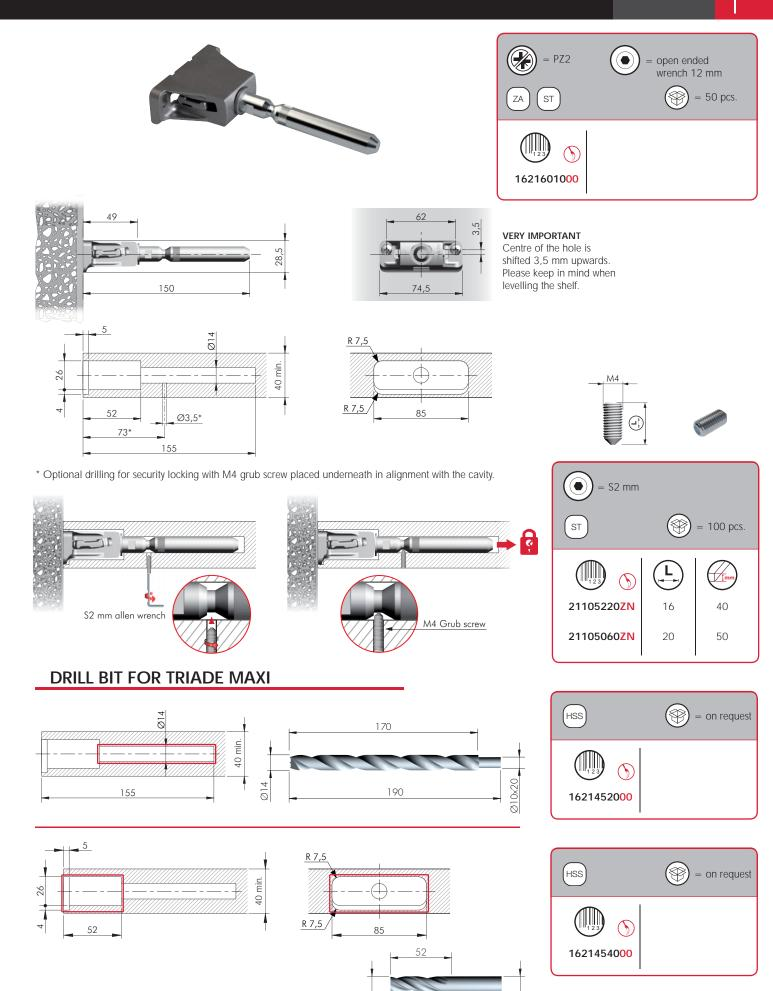
+ shelf weight = 20 kgMAX for each shelf support

TRIADE MAXI

Ø14

100

WOOD AND GLASS SHELVING SYSTEMS



Ø]4

TRIADE MAXI



TRIADE MAXI AND BRACKET



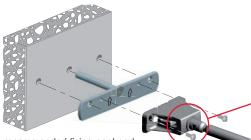


BRACKET FOR TRIADE MAXI and TRIADE XXL with pin is a valid complement to the concealed shelf supports Triade Maxi and Triade XXL.

Ideal to improve the shelf support capacity loading by evenly distributing the shelf load on the wall through a Ø8mm pin.

The Ø8mm pin allows to reduce the load taken by the two fixing screws.

INSTALLATION SOLID AND PLASTERBOARD PANEL



recommended fixing panhead screw M5x12 mm

VERY IMPORTANT Triade Maxi has to be installed with the arrow facing upwards.

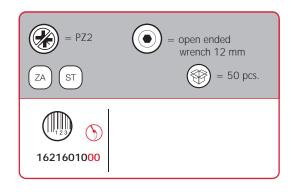


It is the responsibility of the customer:

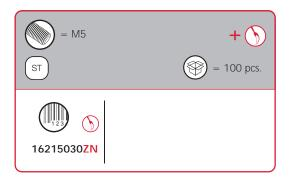
- to ensure the wall is of a suitable quality to hold the shelf fixing in place.
- to use the proper hardware fittings according to the construction of the wall.

For more specific information, please refer to the WARNINGS section at the end of the catalogue.

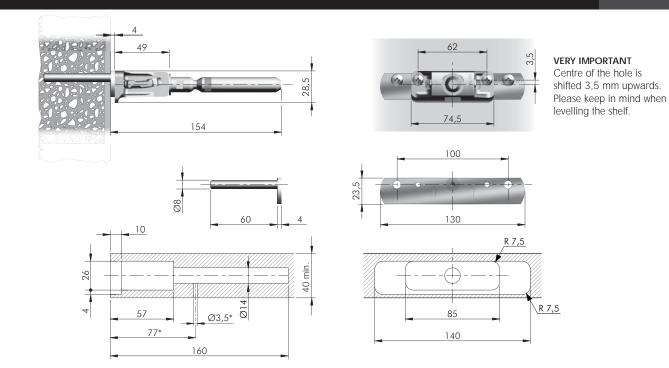










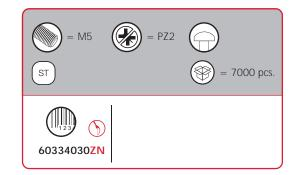


* Optional drilling for security locking with M4 grub screw placed underneath in alignment with the cavity. For details refer to Triade Maxi section.

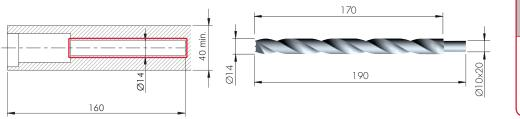
TRIADE MAXI BRACKET FIXING ACCESSORY



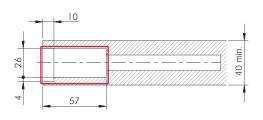


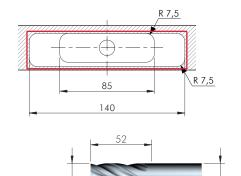


DRILL BIT FOR TRIADE MAXI AND BRACKET





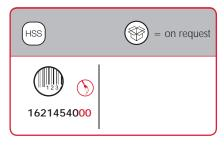




100

Ø]4

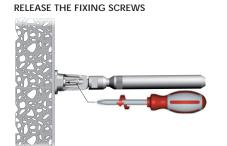
Ø]4





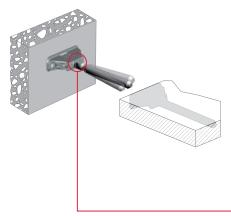
APPLICATION FOR ALL TRIADE VERSIONS

VERTICAL ADJUSTMENTS



SHELF INSERTING AND LATERAL ADJUSTMENT

TILT THE SHELF TO MATCH BOTH SUPPORTING PINS AND SHELF HOUSINGS




ALIGN BRACKETS VERTICALLY ACCORDINGLY

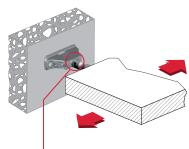


INSERT PARTIALLY THE SHELF

TIGHT THE FIXING SCREWS



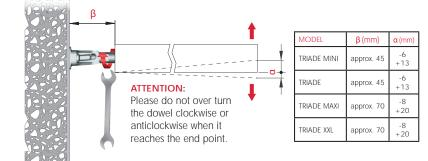
ADJUST THE SHELF LATERALLY ACCORDING TO THE APPLICATION (i.e. MULTI-SHELF COMPOSITION)



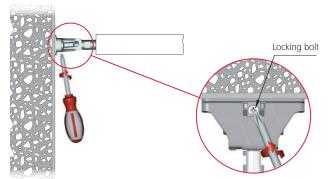


INCLINATION ADJUSTMENTS

TURN CLOCKWISE THE SUPPORTING PIN WITH A 10 - 12 mm OPEN-ENDED WRENCH TO ADJUST THE SHELF ANGLE FRONT TO BACK ACCORDINGLY

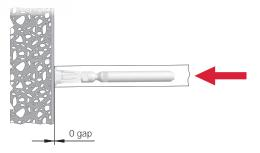


SCREW THE LOCKING BOLT TO BLOCK THE PIN



SHELF INSERTING FOR ALL TRIADE MODELS

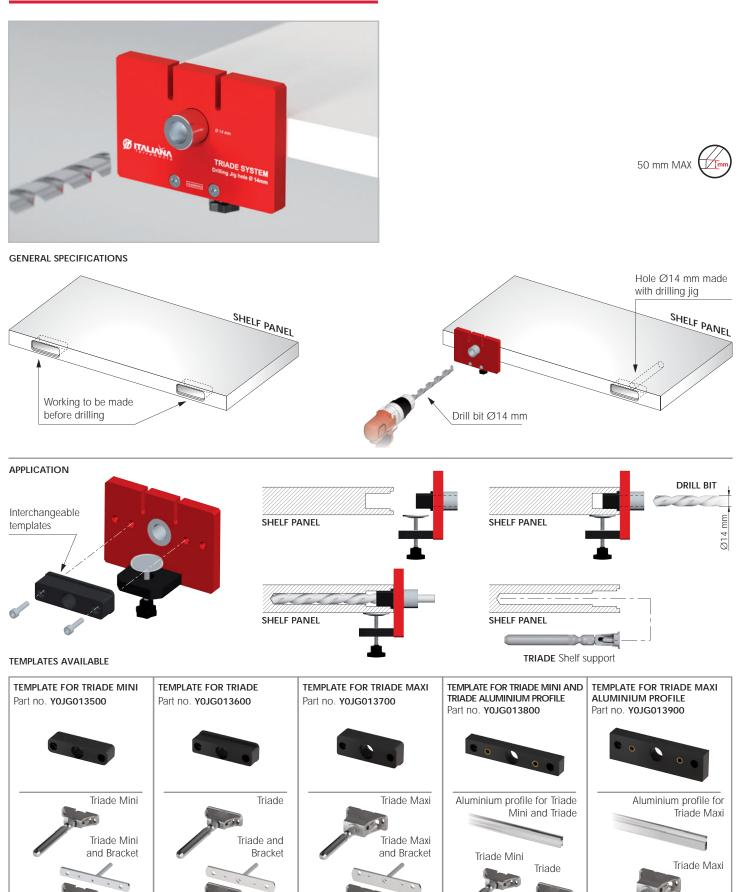
PUSH THE SHELF AGAINST THE WALL UNTIL THE END





WOOD AND GLASS SHELVING SYSTEMS

DRILLING JIG FOR TRIADE



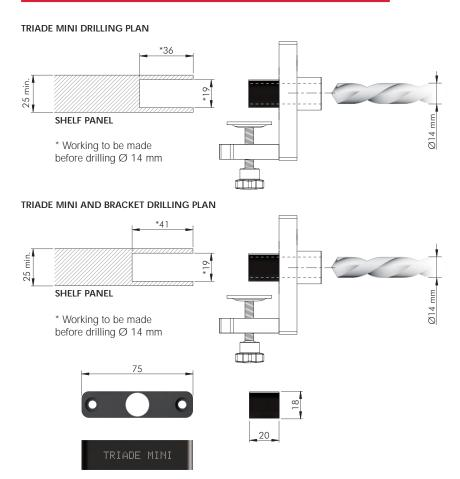


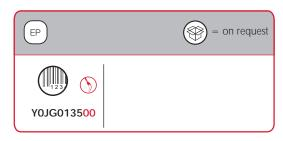
TRIADE DRILLING JIG



AL ST EP	= on request
YOJG0130RO	

TRIADE DRILLING JIG TEMPLATES





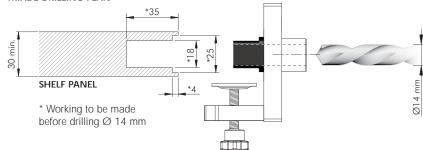
NOTE: The product code includes the fixing screws.



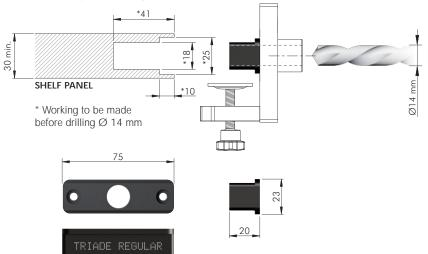


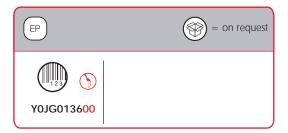
WOOD AND GLASS SHELVING SYSTEMS

TRIADE DRILLING PLAN



TRIADE AND BRACKET DRILLING PLAN

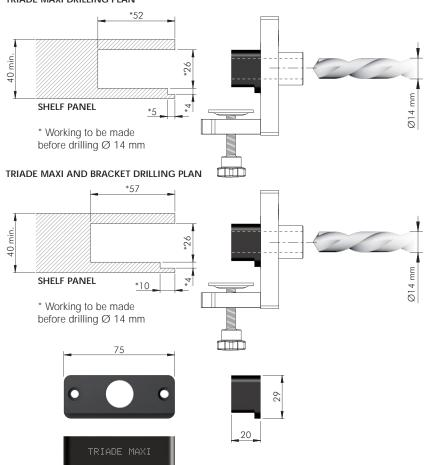


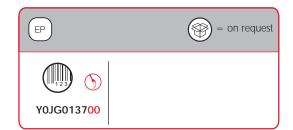


NOTE: The product code includes the fixing screws.



TRIADE MAXI DRILLING PLAN



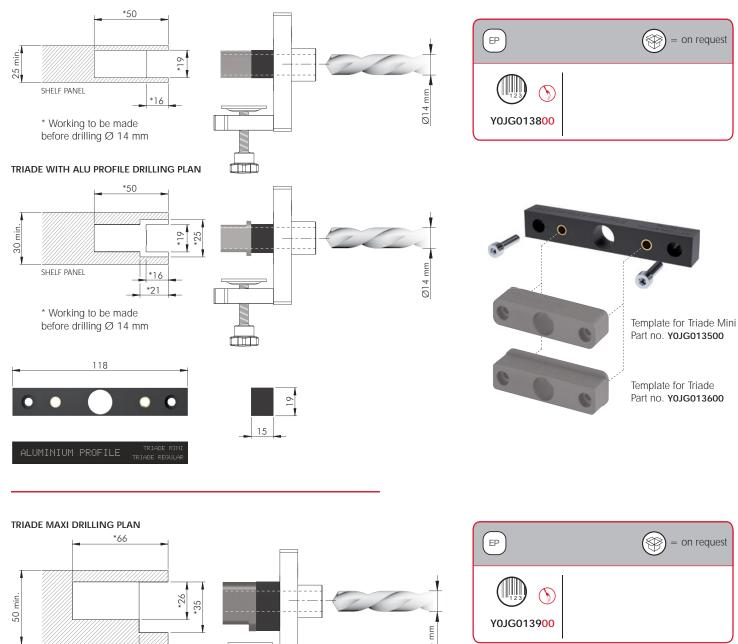


NOTE: The product code includes the fixing screws.





TRIADE MINI WITH ALU PROFILE DRILLING PLAN

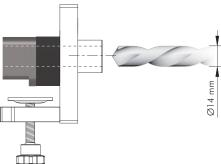


* Working to be made before drilling Ø 14 mm

*21

SHELF PANEL



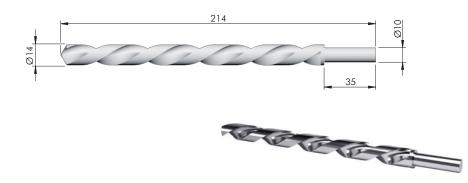




0 Template for Triade Maxi Part no. Y0JG013700



DRILL BIT



HSS	\bigotimes = on request
Y0JG054000	

NOTE: For drilling jig we recommend to use precision-ground steel drill bit HSS-G.

COMPLETE KIT DRILLING JIG FOR TRIADE



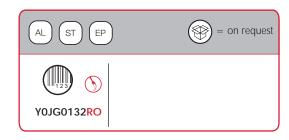
BASE KIT DRILLING JIG TRIADE AND DRILL BIT (only template for Triade Regular)

CONTENT OF THE CASE:

Part no. Y0JG0130RO Y0JG013600 Y0JG054000





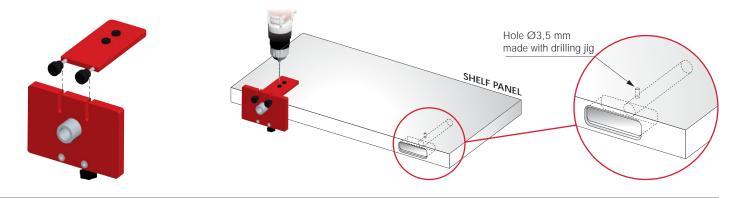


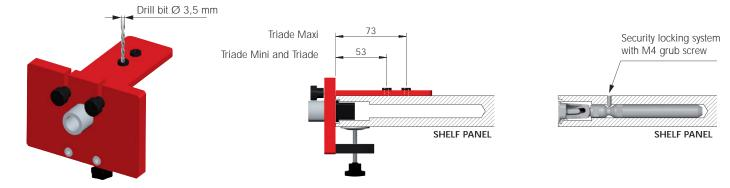


TRIADE DRILLING JIG INSERT FOR SECURITY LOCKING

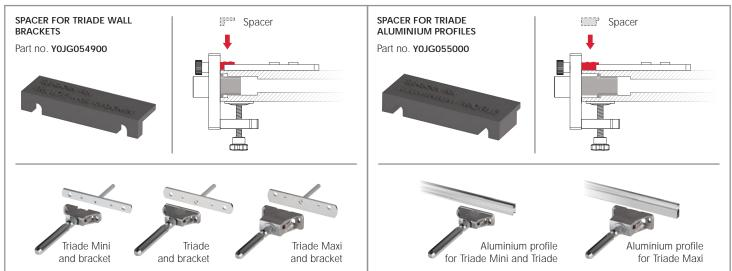


GENERAL SPECIFICATIONS





SPACERS AVAILABLE



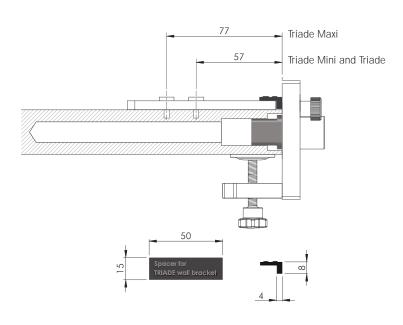


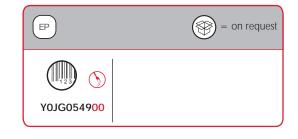
DRILLING JIG INSERT FOR SECURITY LOCKING



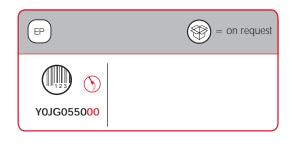
AL ST EP () = on request

SPACERS FOR SECURITY LOCKING

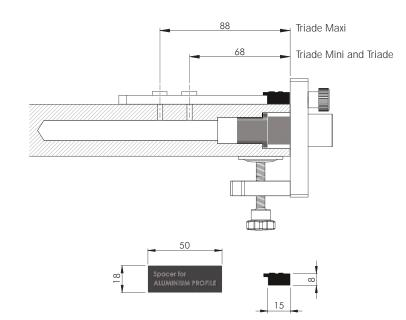








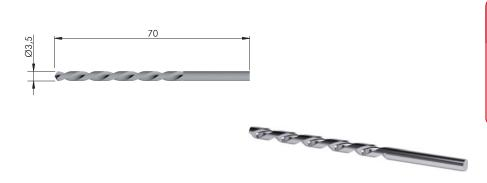




TRIADE MAXI



DRILL BIT





NOTE: For drilling jig we recommend to use precision-ground steel drill bit HSS-G.

COMPLETE SET DRILLING JIG FOR TRIADE

CONTENT OF THE CASE:

Part no. Y0JG0130RO Y0JG013500 Y0JG013600 Y0JG013700 Y0JG013800



Part no.

Y0JG0133RO

Y0JG055000

Y0JG054000

Y0JG054100





SET WITH DRILLING JIG TRIADE AND DRILL BIT Ø14 mm (only template for Triade Regular)

CONTENT OF THE CASE:

Part no. Y0JG0130RO Y0JG013600 Y0JG054000

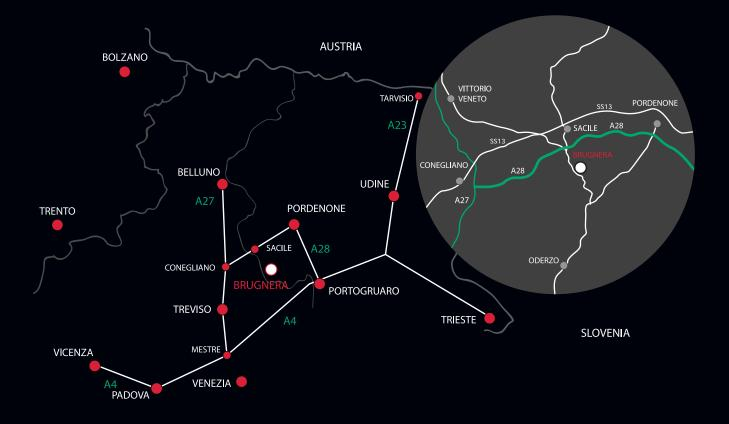








WOOD AND GLASS SHELVING SYSTEMS





www.italianaferramenta.it